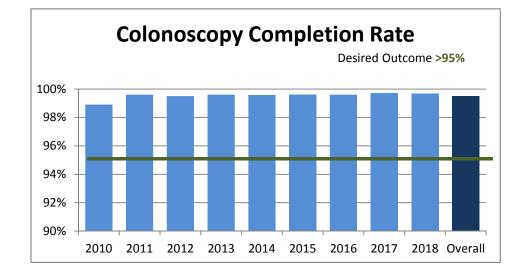
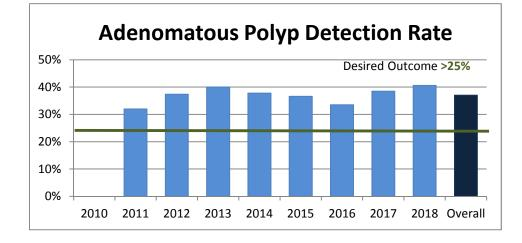
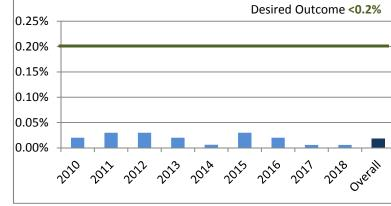
Midwest Endoscopy Services, LLC Quality Data Scorecard 2010 - 2018

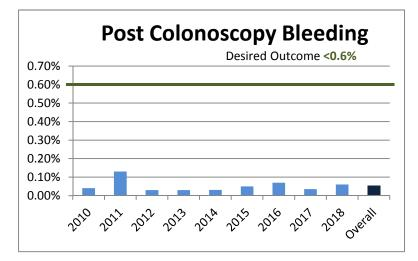
	Outcome	2010	2011	2012	2013	2014	2015	2016	2017	2018	Overall
Colonoscopy Completion Rate	>95%	98.9%	99.6%	99.5%	99.6%	99.6%	99.6%	99.6%	99.7%	99.7%	99.5%
Adenomatous Polyp Detection Rate	>25%		32.0%	37.4%	40.0%	37.8%	36.6%	33.5%	38.5%	40.6%	37.1%
Colon Perforation Rate	<.2%	0.02%	0.03%	0.03%	0.02%	0.01%	0.03%	0.02%	0.01%	0.01%	0.02%
Post Colonoscopy Bleeding	<0.6%	0.04%	0.13%	0.03%	0.03%	0.03%	0.05%	0.07%	0.04%	0.06%	0.1%
Infection Rate	<1%	0.01%	0.00%	0.00%	0.00%	0.00%	0.00%	0.00%	0.00%	0.00%	0.0%
Cecal Withdrawal Time	>6 Min.	7.13	7.45	7.76	7.76	7.78	7.81	7.99	7.80	7.81	7.69
Patient Satisfaction Survey	>95%	97.5%	98.7%	99.0%	98.9%	98.3%	99.2%	99.1%	99.2%	99.0%	98.9%




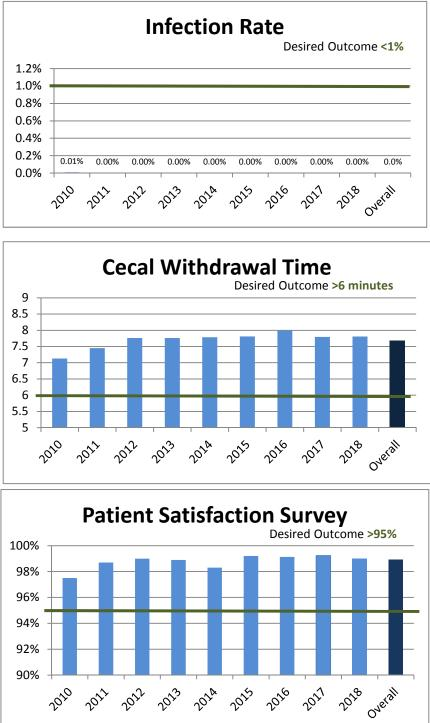


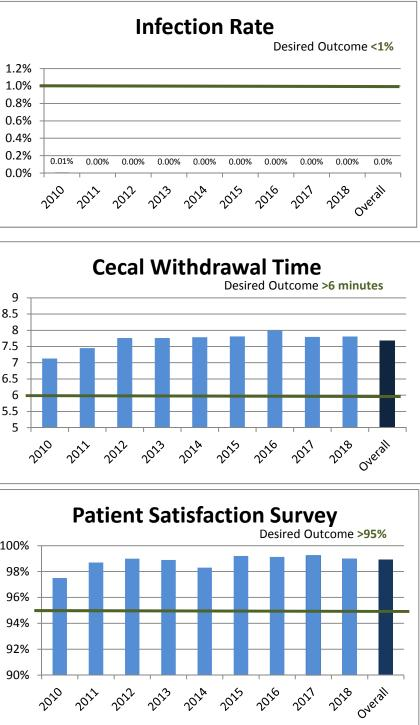












Defining & measuring Quality in Endoscopy, ASGE, ACG, AGA. Published Gastrointestinal Endoscopy Volume 81 No 1: 2015.